

Description

RKB is a range of straight flow in-line centrifugal duct fans designed for rectangular ducts. They are compact, high capacity fans which operate quietly and can be fitted in any position.RKB fans have backward curved impellers and are designed to cope with high pressure and long duct. The fans have a rigid housing made from galvanised steel. They are moisture proof and approved for use in outdoor environments. The motors are maintenance free and protected from overheating by thermo contacts. The impellers only require occasional cleaning. This cleaning is made easy with the RKBrsquo;s swing out design. All fans are supplied fully wired and ready to fit in a sealed installation unit. The fans are not intended for transporting grinding dust, soot or similar. RKB fans come in 25 sizes.



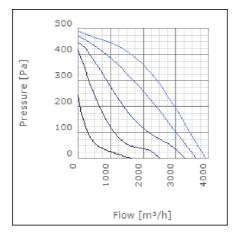
Technical data

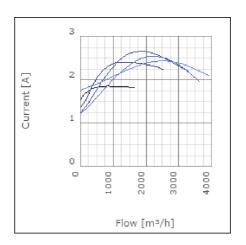
Parameter	Value	Unit
Voltage	230	V
Phase	1	~
Frequency	50	Hz
Power	0.52	kW
Current	2.46	А
R.p.m.	23	r/s
Max. temperature of transported air	40	°C
Max. temperature of transported air when speed-controlled	40	°C
Sound pressure level at 3 m	55	dB(A)
Length	717	mm
Width	643	mm
Height	401	mm
Weight	30.5	kg
Enclosure class, motor	44	IP
Insulation class, motor	F	
Capacitor	12	μF
Duct connection	600x350	
	mm	

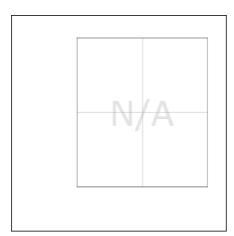
www.ostberg.com Page 1/4

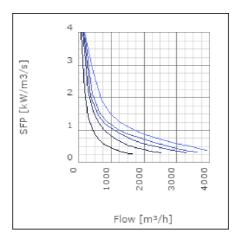


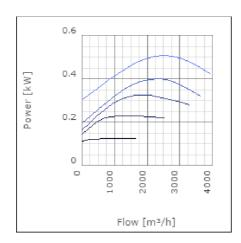
Diagrams

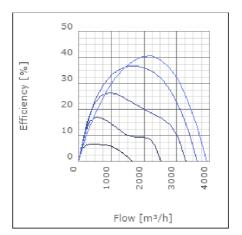








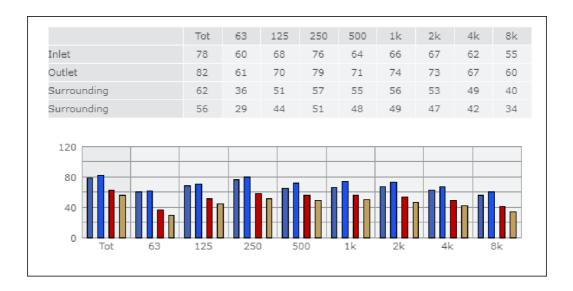




www.ostberg.com Page 2/4



Sound



Parameter

Distance: 3.000

Propagation type: Hemi-spherical

Equivalent absorption 20.00

area:

Checked point Working point

Flow	2075.54m³/h	Flow	2076.554m³/h
Static pressure	352Pa	Static Pressure	352Pa
		Power	0.5kW
		Speed	0r/s
		Current	2.41A
		Voltage	230V
		Efficiency	40.742%

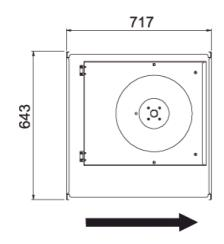
SFP

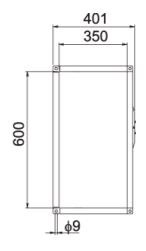
0kW/m3/s

www.ostberg.com Page 3/4



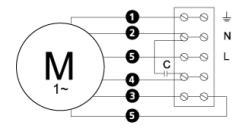
Dimensions





Wiring diagram

4040005



- M = Fan Motor
- M1) = Fan Motor
- M2 = Fan Motor
- (M3) = Rotor Motor
- = Yellow/Green
- = Blac
- = Blue
- 4 = Brown
- = White (TW)
- O = Orang
- 7 = Grey
- 3 = Red
- 9 = Green
- 10= Violet

Accessories

ETFV-94A

FRE 6

VRDE 3

VRS 4,0

VRTE 3

Electrical accessories

FLR 600x350

DS 600x350

LDR 600x350